
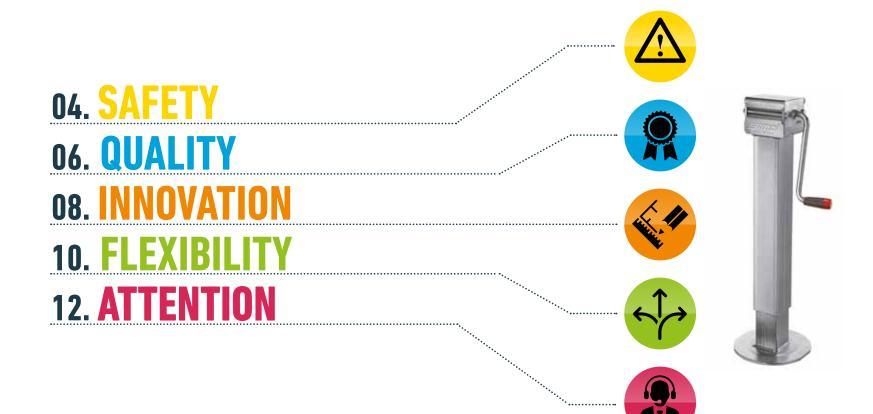


# PRECIOUS INSIDE



Our clients are demanding. Just like yours. They insist on professionalism, guarantees, a capacity to work together to find real solutions to real problems.

Solutions that you can find in every SIMOL product.





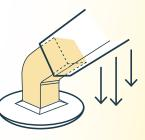




## **WORKING IN SAFETY IS** POSSIBLE. RIGHT NOW.

#### AVOID SUDDEN **COLLAPSE**



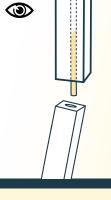


The first aspect of safety is very high flexural strength.

This means using highquality materials and correctly dimensioned components.

LONGER TUBE **OVERLAP** 





A uniform travel limit system, calibrated and guaranteed, allows handling manoeuvres without any unpleasant surprises for the operator.

<del>\_\_/</del>///-// **SCREW TRAVEL LIMIT AS STANDARD** 




machine, does not become a hazard for the user.

The best way to reduce accidents in the workplace is through

prevention. Knowing how to design machinery and implements that are stronger and more reliable and which minimise the risk of human error.

A secure support, so that your product, whether a trailer or an industrial



You can never be too careful. A **safety system** on the extension locking bolt provides the best guarantee against the foot dropping during

**SAFETY SYSTEM** ON THE THIRD

manoeuvres.

## NO UNEXPECTED **MOVEMENT OF** THE HANDLE



The handle is a protruding part. The quick lock/unlock **system**, available on request, prevents any movement of the handle due to impact or vibration. 

HANDLE


LOCKING

SYSTEM

**SAFETY** 



**REDUCES** 







They say you can judge a man by his shoes. We strive constantly to ensure that, when you fit a SIMOL support, your client knows that he has chosen an excellent machine. Your machine.

What do your clients look for in your products? For safety, for durability and, above all, **reliable**, **correct operation**, **simply and quickly**. The very same things you expect from a good support.

To obtain this result, you need quality, and plenty of it. In every gear, every screw, every single component. Every time you choose a SIMOL support, you're giving your client another reason to choose you.



# ADD VALUE TO YOUR PRODUCT.

The success of our company is based on **our ability to always guarantee the highest quality**. This is reason that for over 50 years our products have been used for the best applications. The reason that every machining process, every component, **every finish must always offer the maximum**.

#### **Structural elements:**



Minimum tolerances between the two profiles

Tubes designed and constructed to **reduce play and vibration** during movement of the jack.

RE-PROFILED TUBES

#### HIGH RESISTANCE TO WEAR



Only **top grade gears** are used in the moving parts, made from tempered steel for greater durability.

TEMPERED STEEL GEARS

EFFORT REDUCED TO A MINIMUM



TOWN

We use the best suppliers in the market to ensure **our bearings always work perfectly**.

<del>-//</del>///•//

TOP GRADE BEARINGS QUALITY BENEFITS



## **Finishes:**

# STANDARD PROTECTION GUARANTEED



We use **anti-rust treatment** as standard.

**PRIMERS** 

WATER\_RACED

MAXIMUM RESISTANCE OVER TIME



We offer sandblasting, cataphoresis, powder painting, electrogalvanization and hot-dip galvanization. The highest standards of resistance to adverse weather conditions.

SURFACE TREATMENTS REDUCED ROUTINE MAINTENANCE



All **moving parts** are evenly pre-coated in graphite grease.

GRAPHITE GREASE ON MOVING PARTS

## **Maximum operating comfort!**



The **patented EASYFIT knob** and the ergonomic handgrip with **registered design** ensures a firm, safe grip.



SIMOL = QUALITY



There are no obvious or commonplace solutions.
Not if you want to offer the very best.

Manufacturers of highquality machinery have a commitment: to improve the day-to-day working experience. Finding **new solutions** in order to make work **safer**, **more comfortable** and **more efficient**.

This means striving each day to create and design new ideas and new applications.
Studying the specific requirements of each client, their working methods, and how to improve them. Today.





## INVESTMENT IN RESEARCH. TO CONTINUE TO SURPRISE.

THE ASSURANCE OF RIGOROUS STRESS TESTS



Dedicated test bench designed in collaboration with the **University of Bologna**.

FOR A UNIQUE APPROACH



- Dual-speed **DG-W system**.
- EASYFIT knob.

Success means never being satisfied. It means questioning everything, exploring new possibilities, learning each day.

For this reason we never cease investing in knowledge and state-of the art technology.

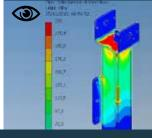
The value of our work lies in our experience, our ideas and our ability to look to the future.

STATE-OF-THE-ART PRODUCTION SYSTEMS



System developed for high-speed cutting of tubes of different materials.

IMPROVEMENTS
WHERE THEY ARE
MOST NEEDED



We use 3D **design and simulation** software, studying the **stresses specific** to each application. SIMOL = INNOVATION

TECHNOLOGICAL DEVELOPMENT

INNOVATIVE TEST BENCH

INTERNATIONAL PATENTS

LATEST GENERATION FIBRE LASER CUTTER

FEM CALCULATION AND 3D DESIGN







## Being able to adapt to every challenge and every working condition.

Every application has its own specific requirements. Every client has different needs and SIMOL has the ability to respond.

Some clients want more strength, to handle exceptional loads. Some want greater reliability,

Some want more speed, because every support must be deployed in just a few seconds.

Some want more resistance to wear, as they work in harsh conditions. So many different needs.

And SIMOL can meet them all.







## Being able to adapt to every challenge and every working condition.

Every application has its own specific requirements. Every client has different needs and SIMOL has the ability to respond.

Some clients want more strength, to handle exceptional loads. Some want greater reliability, because they work in snow and ice.

Some want more speed, because every support must be deployed in just a few seconds.

Some want more resistance to wear, as they work in harsh conditions. So many different needs.

And SIMOL can meet them all.



## **PRODUCT CONFIGURATOR**

A multi-field search engine that allows you to find the most suitable products for your needs in just a few simple steps. **simol.com/it/configuratore** 

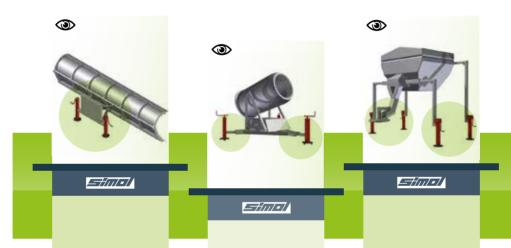


#### MACHINES FOR ROAD MAINTENANCE AND SNOW:

Critical climatic conditions which call for maximum reliability.

To be immediately ready for work at all times.

From mountain snow to baking hot asphalt.





## CONSTRUCTION MACHINERY:

Heavy machines on difficult terrain,

in working conditions where safety is always paramount.















## THINKING ABOUT YOU. IN EVERY DETAIL.

#### **Customized solutions:**

CUSTOMIZED **PAINT FINISHES** 



Every SIMOL support is ready to be your ideal partner for your machine or trailer. We are able to offer customized colours so that every support is supplied ready for installation.

ADAPTABILITY TO DIFFERENT INSTALLATION REQUIREMENTS



Clients need to able to install our supports rapidly and accurately. For this reason we carefully design all our fixings to ensure they are quick and easy to install.

**FLANGES CUSTOM-MADE TO SUIT YOUR NEEDS** 

Ours is a highly-specialized job: supplying a specific component to the best machinery and trailer manufacturers in the world. We know that to do this best we need to establish a dialogue with each client and to offer not just a tailor-made product but also a tailor-made **service**, which understands how best to keep your production lines supplied.

#### **Services:**

CAREFUL **LOGISTICS** MANAGEMENT



To make your work easier, good packaging is essential. Logistics are optimised for seamless integration with your production line.

DIVERSE CLIENT REQUIREMENTS



A precisely tailored customer service, capable of interacting with you in a range of **different** languages, of finding you the answer you're looking for and of understanding your story and your needs.

SIMOL = **ATTENTION** 



**WE LOOK AFTER** THE DETAILS

**OUR PRODUCTS CAN BE SUPPLIED IN A WIDE RANGE OF COLOURS** 

DIFFERENT **PACKAGING FOR** DIFFERENT NEEDS

TAILOR-MADE ADVICE **AND ASSISTANCE** 

## SIMOL. YOUR TECHNICAL SUPPORT.

We are the European leaders in the design and manufacture of supporting wheels and jacks.

And we work hard each day to continue to be so.

Since the 1960's our job has been to create high-quality support systems. Initially for the agricultural industry and subsequently also for road trailers construction machinery and industrial vehicles. Today we are known in our sector as a partner who can offer total professionalism and quality, supplying products for a wide range of applications in all parts of the world.

We are proud of our success, but we know that it only comes from a continuous attention to detail in all our daily activities. In the quality we confer on all our components before delivering them to you, in our continuing commitment to investment in research, in every single customer relationship, **because we believe** that you are not just clients and we work hard not to be just suppliers.

This is the level of product and service that SIMOL can always offer you, this the company model that we at SIMOL strive to maintain. By your side.





SIMOL supports work every day in more than **50 countries** worldwide



**SIMOL S.p.A.** via Fiocchetti 14 | 42045 Luzzara Loc. Codisotto (RE)

| Italy | tel. + 39 0522 976707 | simol@simol.com | **www.simol.com** 

